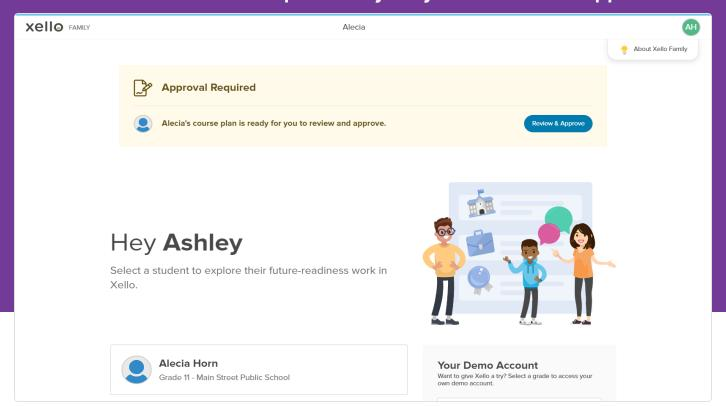
## xello

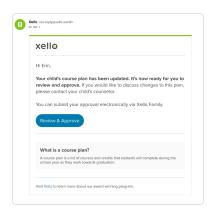
## Course plan approval

Your child has a course plan ready for your review and approval!



## **Access Xello Family**

You'll have received an email from Xello letting you know your child's course plan is ready for review. Open the email and sign in to Xello to begin.

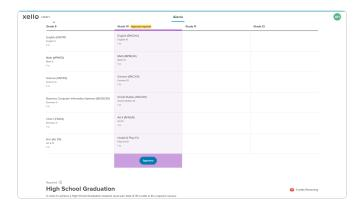




**Tip:** If you haven't used Xello Family before, you'll first need to set a password and link your child to your account.

## Review and approve the course plan

View the progress of your child's course selection and credit history. Discuss their selections with them. How do they feel about their courses?



If you'd like to discuss changes to the plan, reach out to your child's counselor. Otherwise, click **Approve** to acknowledge and confirm the plan.